Environmental Graphic Installations



UCDAVIS

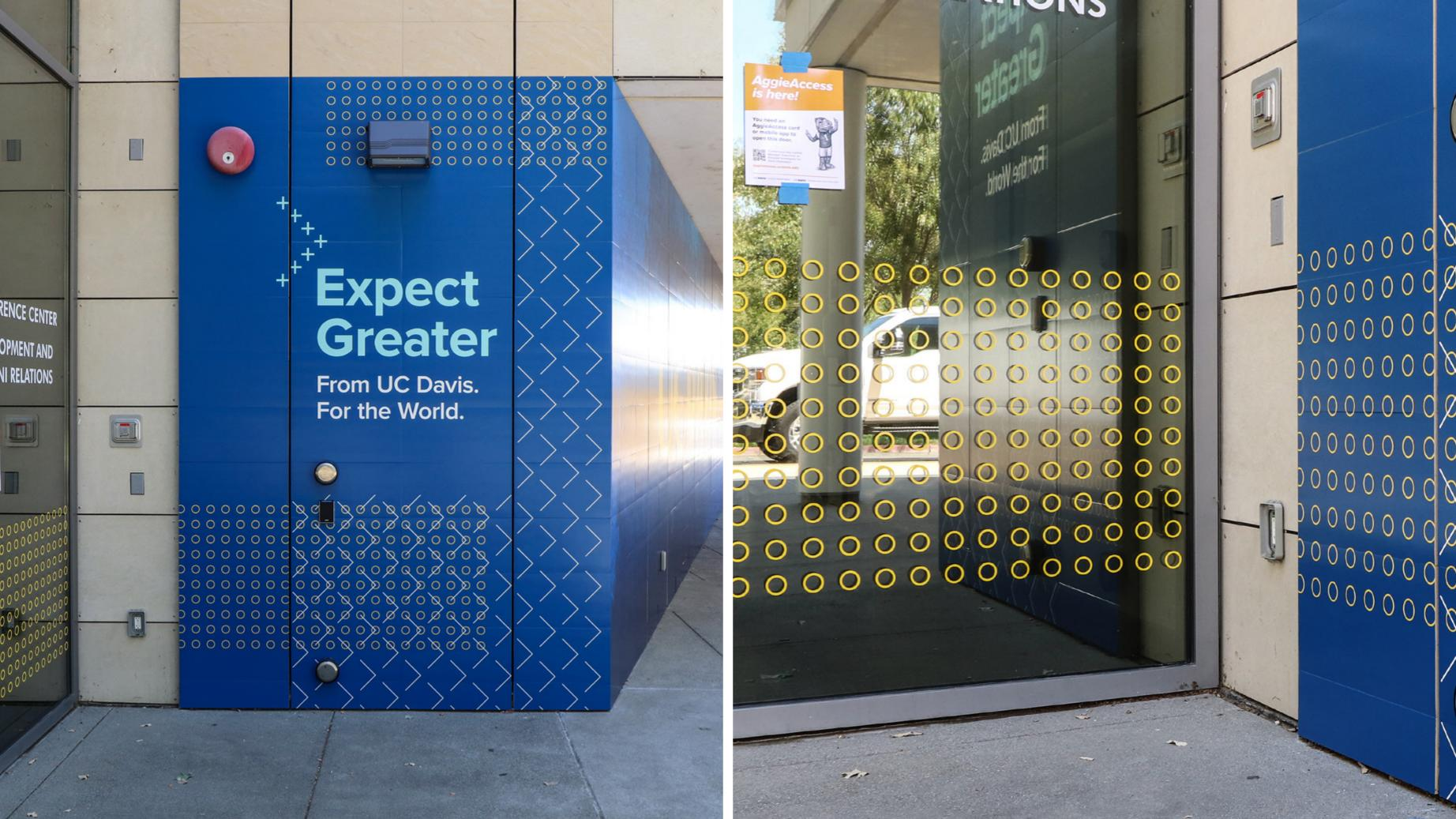
0000000

Conference Center Wall and Window Graphic Installations

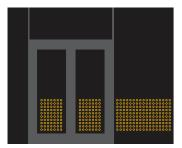
Large format graphics installed on exterior walls, windows and interior walls of a heavily visited conference and exhibition space which also houses UC Davis' central development staff.

Displayed on the following pages are images of the final product as well as select pages from installation/technical instructions documents.













Window Decals

Vinvl window decal material

1-color print w/ complex die cut

See next pages for decal

92" x 134.5" Consisting of three vertically-oriented panels with a 0.5" gap

Full wall size:

between each panel See next pages for

Wall Wrap 1 Full color print

Laminated for long-

term outdoor use

Wall Wrap 2 Full color print

Laminated for longterm outdoor use

Full wall size: 402.5" x 134.5"

Consisting of eight vertically-oriented panels with a 0.5" gap

See next pages for

UC DAVIS CONFERENCE

Wall Wrap 1: Expect Greater Logo

Laminated wall wrap for longterm outdoor display

Full color print

Dimensions:

Full wall size: 92" x 134.5"

Wall consists of three verticallyoriented panels with a 0.5" gap between each panel

All artwork files feature the following bleeds:


Left & right edges: 0.5" bleeds Top & bottom edges: 1" bleeds

All digital files are saved at 1/10 actual size

Note: subtle alignment marks are present at the top of each print to help vertically-align prints to each other



Wall Wrap 1-1 Wall size: 23.5" x 134.5" Print size: 24.5" x 136.5"



Wall Wrap 1-2 Wall size: 47" x 134.5" Print size: 48" x 136.5"



Wall Wrap 1-3 Wall size: 20.5" x 134.5" Print size: 21.5" x 136.5"

Window Decals

Vinyl window decal material adhered to outdoor windows

All decals are solid, flat yellow color with complex die

Color can be achieved by matching color on digital files, or by utilizing Athletic Yellow

Die line is displayed on a separate layer within supplied digital artwork files

Decal 1: 24.25" x 33.25" Decal 2: 24.25" x 33.25" Decal 3: 56" x 33.25"

All digital files are saved at 1/10 actual size

ONFERENCE



Decal 1 24.25" x 33.25" With dieline shown in black



Decal 2 24.25" x 33.25" With dieline shown in black

Decal 3 56" x 33.25" With dieline shown in black



It's intended for the circular decals to be installed at the same height as the circular

Wall Wrap 2: UC Davis Logo

Laminated wall wrap for longterm outdoor display

Full color print

Dimensions

Full wall size: 402.5" x 134.5"

Wall consists of eight verticallyoriented panels with a 0.5" gap between each panel

All artwork files feature the following bleeds:

Left & right edges: 0.5" bleeds Top & bottom edges: 1" bleeds

All digital files are saved at 1/10 actual size

Note: subtle alignment marks are present at the top of each print to help vertically-align prints to each other



Wall Wrap 2-1 Wall size: 58.5" x 134.5" Print size: 59.5" x 136.5" 48" x 136.5"



Wall Wrap 2-2 Wall size: 47" x 134.5" Print size: 48" x 136.5"



Wall Wrap 2-3 Wall size: 47" x 134.5" Print size:



Wall size:

48" x 136.5"

Wall Wrap 2-4 Wall size: 47" x 134.5" 47" x 134.5" Print size: Print size:

48" x 136.5"



Wall Wrap 2-5 Wall Wrap 2-6 Wall size: 47" x 134.5" Print size:

48" x 136.5"



Wall Wrap 2-7 Wall size: 47" x 134.5" Print size: 48" x 136.5"



Wall Wrap 2-8 Wall size: 58.5" x 134.5" Print size: 59.5" x 136.5"







loolder INNOVATION **Expect Greater From UC Davis. For the World. healthier communities VISION





Title Convention Center Interior Wall Graphic

Digital Mock-up





Sam Sellers Senior Graphic Designer UC Davis Developmen & Alumni Relations 530-574-1584 shsellers@ucdavis.edu

Convention Center Interior Wall Graphic Dimensions
The graphic encompasses three panels along the same wall, separated by wall corners Expect Greater
From UC Davis. For the World. Overall: 652" x 60" Panel 1: 156" x 60 Panel 2: 340" x 60" Panel 3: 156" x 60" bigger smarter Material 40C vinyl adhesive Matte finish bolder healthier Digital Artwork notes Files are 1/10 actual size Installation Notes The wall for this installation is inbetween floors, surrounding the staircase going from Floor 1 to 2 in the UC Davis Conference Center. Panel 3 Panel 3 will be partly obscured by the staircase itself (see mockup on next page for clarification). The design has been created to accomodate the staircase Expect Greater 156" Sam Sellers Senior Graphic Designer UC Davis Developmen & Alumni healthier Relations 530-574-1584 shsellers@ucdavis.edu

Convention Center Elevator Alcove Graphic

Digital Mock-up



Panel Left




Convention Center Elevator Alcove Graphic

Dimensions The graphic encompasses three

recessed wall panels surrounding an elevator alcove Panel left: 34" x 116" Panel right: 34" x 116" Panel ceiling: 100" x 34"

Material 40C vinyl adhesive Matte finish



Sam Sellers Senior Graphic Designer UC Davis Developmen & Alumni





Panel Right

Relations 530-574-1584 shsellers@ucdavis.edu

Light pole banners

150 unique banners were designed and installed in all areas of the expansive UC Davis campus. Banner designs align with Conference Center graphic installations, and copy was written to highlight individual campus department priorities as well as align with the "Expect Greater" brand.

Displayed on the following pages are photos of the final product, source banner design samples and select pages from the installation/technical instructions document created for use by vendors.
























sustainability





Expect Greater

From UC Davis. For the World.

campaign.ucdavis.edu





Expect the cutting-edg

creativity

Expect



COLLEGE OF

COLLEGE OF

Letters &

Science

Engineering





Expect racial justice

Expect



UC DAVIS

Studies

Graduate



COLLEGE OF

Biological

Sciences





Expect expertise

skies

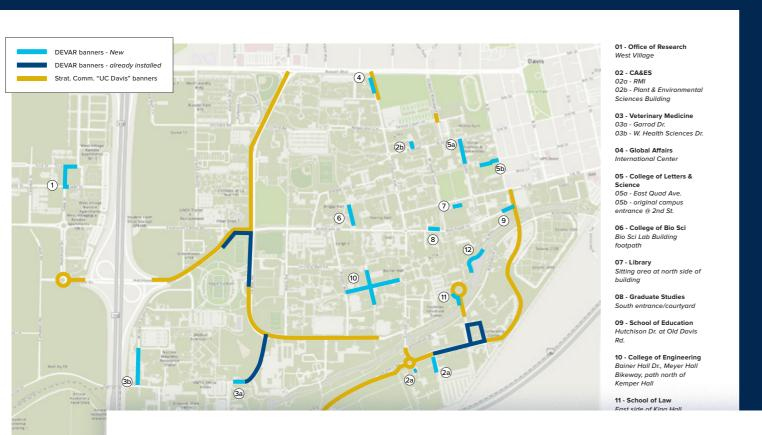
Expect blue a

UC DAVIS Arboretum














DEVAR Banners - 10 - College of Engineering

11 Poles, 22 Banners, all Medium size 18" x 48"





DEVAR Banners - 03 - Veterinary Medicine

nners - 08